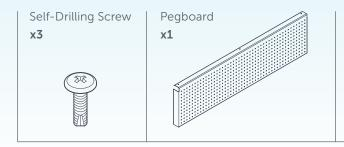


TOOLS REQUIRED

- Cordless Drill
- PH2 Phillips-head Bit

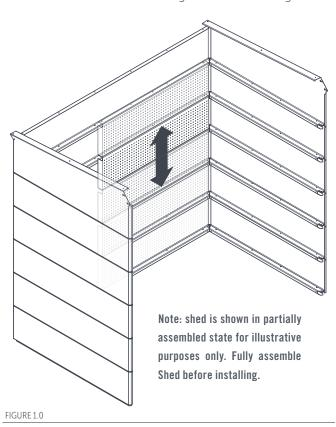
COMPONENTS



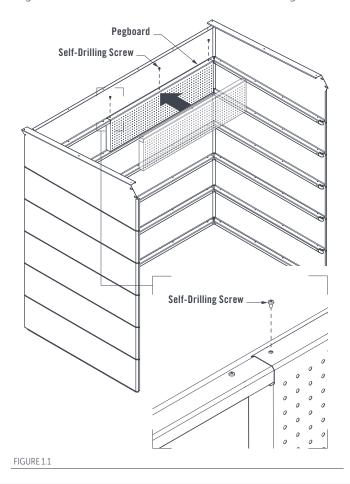
INSTALLATION

Handi-Pod® Garden Shed Pegboards can be installed to any wall and at any Panel lap.

Determine wall location and height to install the Pegboard.



Fit the Pegboard to the wall Panel. Fasten through the Pegboard into the wall Panel with three Self-Drilling Screws.



HANDI-POD® GARDEN SHED PEGBOARD