


### **DESIGN YOUR OWN GARDEN BED**

Assemble your own Corrugated Garden Bed using the following guide. These are only some of the infinite number of designs that can be created with the system. Ask a Stratco team member to guide you in calculating the correct number of kits to create your own personalised garden bed. Please note that there may be some remaining unused pieces after building some of these garden bed designs.

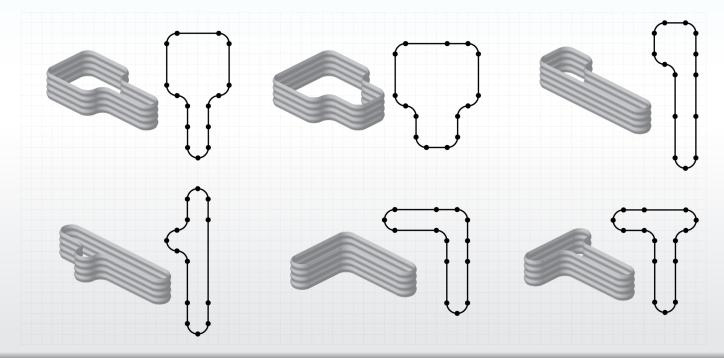
NOTE: This document applies to the following product codes: LG-39935 Corrugated Garden Bed Merino.

**LG-39936** Corrugated Garden Bed Slate Grey. **LG-40241**\* Corrugated Garden Bed Double Height Slate Grey. \*equivalent to two single height garden bed kits

#### **DESIGNS USING 1 GARDEN BED KIT:**



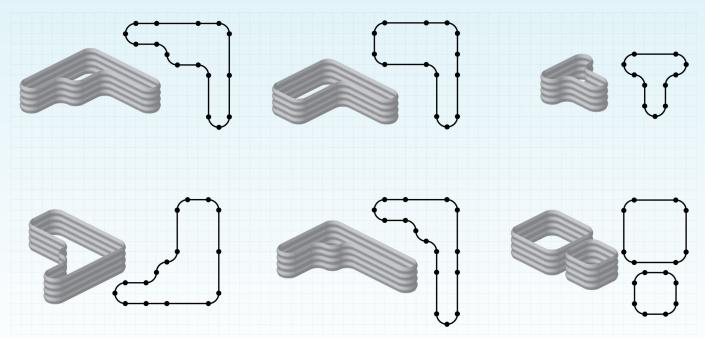
## **DESIGNS USING 2 GARDEN BED KITS:**



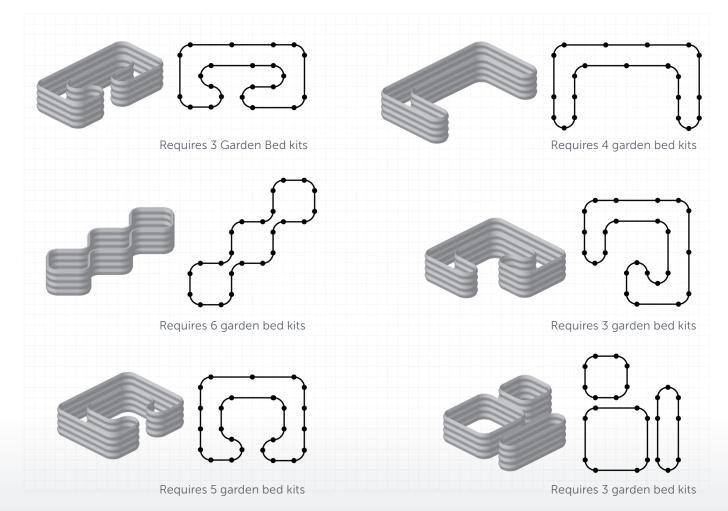
# STRATCO CORRUGATED GARDEN BED KIT DESIGN GUIDE

How to. **Image: A state of the state of the** 

# **DESIGNS USING 2 GARDEN BED KITS (CONTINUED):**



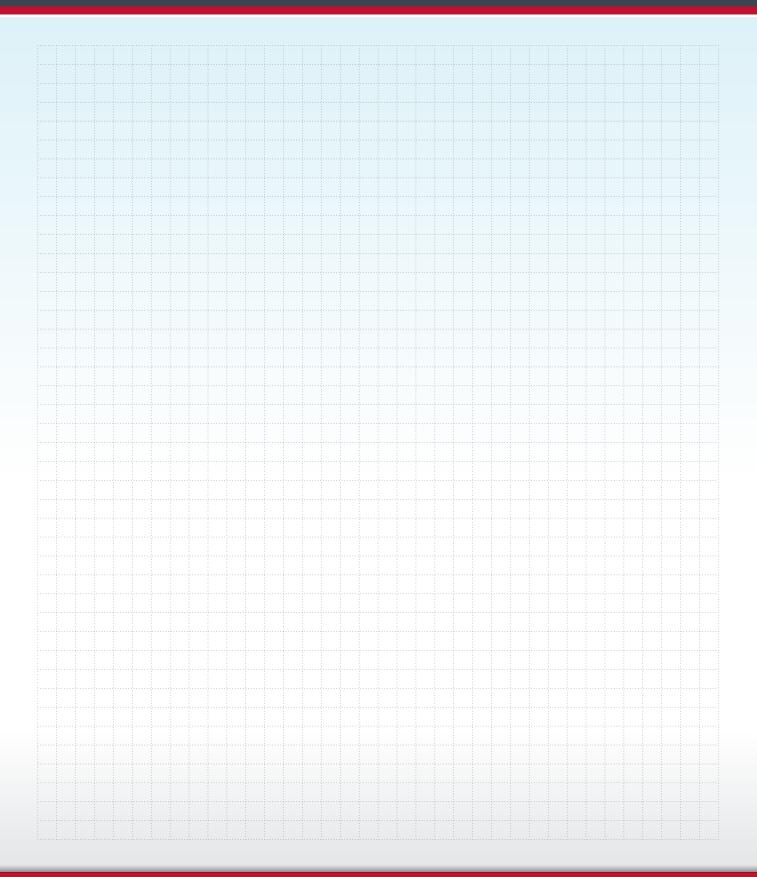
# **DESIGNS USING 3 OR MORE GARDEN BED KITS:**



## **GARDEN BED DESIGN TOOL**

Use the grid below to plan out your custom garden bed design. Use the scale (one square represents 170mm across) to calculate the dimensions of your garden bed. Ensure you draw the pieces to match the sizes displayed below. Contact a Stratco team member if you require help.

	1 GARD	EN BED	О КІТ СС	ONTAII	NS:			]	]	1	1	7	]	]	]		]	
	٩.	4 x C C	RNER F			<b>F-4</b>												
•		2 x SH	ORT PA	NELS		170mm												
•	•	2 x LO	NG PAN	IELS														
	*DOUBLE T	HESE QU	ANTITIES F	OR LG-4	0241													



« SCAN THIS QR CODE TO FIND A STRATCO NEAR YOU



1300 155 155 stratco.com.au

brands and logos/images accompanied by ® or ™ are trade marks of Stratco (Australia) Pty Limited. 🛛 ® Copyright February 202

How To.